

Cambridge International AS & A Level

GEOGRAPHY 9696/11

Paper 1 Core Physical Geography

October/November 2020

INSERT 1 hour 30 minutes

INFORMATION

- This insert contains all the resources referred to in the questions.
- You may annotate this insert and use the blank spaces for planning. Do not write your answers on the insert.




Fig. 1.1 for Question 1

Some components of the drainage basin system

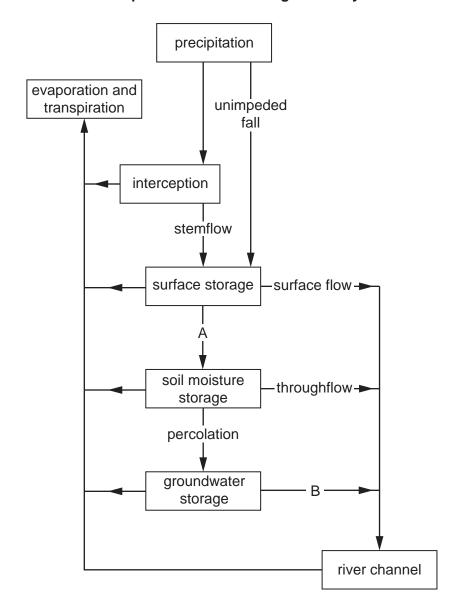
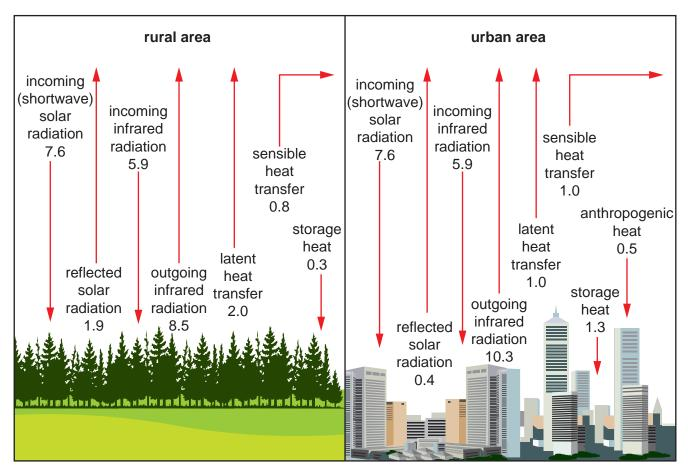


Fig. 2.1 for Question 2

An energy balance for a rural area and for an urban area



All units are in kWh/m²/day Storage heat = energy absorbed into the surface

Fig. 3.1 for Question 3

Several mass movements on a slope in Malaysia



Permission to reproduce items where third-party owned material protected by copyright is included has been sought and cleared where possible. Every reasonable effort has been made by the publisher (UCLES) to trace copyright holders, but if any items requiring clearance have unwittingly been included, the publisher will be pleased to make amends at the earliest possible opportunity.

To avoid the issue of disclosure of answer-related information to candidates, all copyright acknowledgements are reproduced online in the Cambridge Assessment International Education Copyright Acknowledgements Booklet. This is produced for each series of examinations and is freely available to download at www.cambridgeinternational.org after the live examination series.

Cambridge Assessment International Education is part of the Cambridge Assessment Group. Cambridge Assessment is the brand name of the University of Cambridge Local Examinations Syndicate (UCLES), which itself is a department of the University of Cambridge.